CoreLogic

Job Aid

Estimate Items Multi-Select in Mobile Claims

How to Select Multiple Items in an Estimate

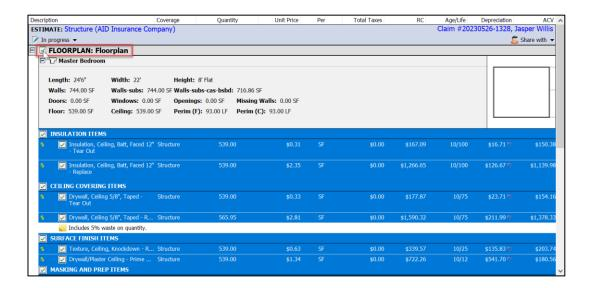
This job aid will guide you through the steps to select multiple items when viewing an Estimate in Mobile Claims.

Note: This document was created using a demo insurance company with generic settings. Keep in mind that your screens may appear slightly different. Please refer to your specific carrier guidelines for proper claim and estimate settings.

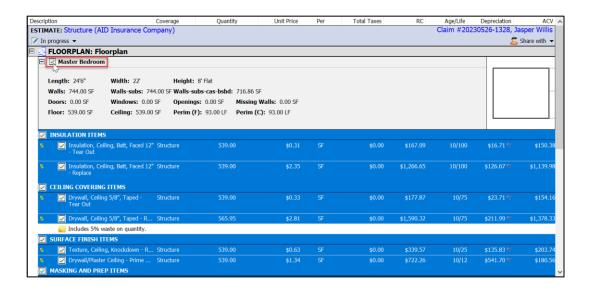
1. From the Claim Explorer, navigate to an **Estimate**.



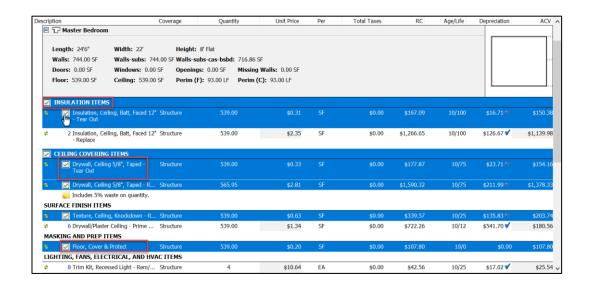
2. Within the estimate, multiple items can be selected at various levels. Click the checkbox next to the **Diagram Object** (ie Floorplan, Roofplan, Exterior Plan) to select all items for that Diagram Object.



Click the checkbox next to the **Room** or **Area** to select all items within that specific room/area.



Check the box next to individual **Titles** and **Line Items** to select multiple items across the estimate.



Note: Selecting the box next to a Title within the estimate will not automatically select all the checkboxes of the items within that Title's category.

3. Complete the bulk edits necessary at this time. Right-click on any of the items to be presented with available action items (edit, cut, copy, delete, etc).



Note: The dropdown menu will change and present different options depending on what items are multi-selected and if they are similar types of items (ie, line items, notes, titles, etc).

Select an available action item from the Ribbon.



Note: Buttons available to the user when line items are multi-selected will present brighter. The ones that are unavailable will be faded.

Complete bulk edits to line-item properties using in-line editing.



4. Edits made to the properties of items while multi-selected will reflect on all items that were selected at the time of the change.



About CoreLogic

CoreLogic is the leading provider of property insights and solutions, promotes a healthy housing market and thriving communities. Through its enhanced property data solutions, services and technologies, CoreLogic enables real estate professionals, financial institutions, insurance carriers, government agencies and other housing market participants to help millions of people find, buy and protect their homes. For more information, please visit corelogic.com.

For additional information, please visit Corelogic.com.

© 2023 CoreLogic, Inc. All rights reserved.

CORELOGIC and the CoreLogic logo are trademarks of CoreLogic, Inc. and/or its subsidiaries. All other trademarks are the property of their respective holders.

